

OUTDOOR INSPIRATION

Pavers | Walls | Outdoor Living Kits





INSPIRED OUTDOOR LIVING

Outdoor living should be nothing short of inspiring. Whether you step outside to relax, reconnect, or entertain, the spaces you create should feel like a seamless extension of your home and your lifestyle.

Welcoming | Sweeping driveways and well-defined pathways frame your property beautifully, and make a clear statement of welcome to the visitors you invite to your home.

Relaxing | The outdoors plays host to some of our happiest moments, and the right paving creates the perfect backdrop for gathering and relaxing with family and friends.

Redefining | Think big. Be bold. Capture a mood. Play with pattern, texture, and colour. The creative use of paving can transform your home and its surroundings.

Enhancing | Elevate the value of your home by reclaiming usable space, creating more expansive vistas, and enhancing the unity and integrity of your property.

Protecting | Eco-friendly, weather-resistant paving options beautify your space while managing storm-water runoff, encouraging healthy drainage, and protecting your property.


Slab Series	11	Wood Grain Series	23	CitySCAPE Series	33
SF Rima Permeable	15	Artisan Premier	27	Italian Renaissance	37
Plank Series	19	Flagstone	30	Installation tips	40



DESIGN WITH CONFIDENCE

Basalite has manufactured trusted concrete products in North America since 1936, and we continue to innovate and refine our craft year after year. The Basalite range of paving products is our latest and proudest creation, cementing our reputation as a one-stop shop for beautiful, durable concrete hardscaping materials.





PAVE THE WAY FOR INSPIRATION

What does your perfect outdoor space look like?
Sleek and modern? Elegant and natural? Steeped in
Old World charm? Whatever your vision, the Basalite
collection brings the vision to life.



SLAB SERIES SIMPLE AND VERSATILE.

The possibilities are endless for this smooth or textured, clean-lined paver. Use them individually as stepping stones or combine them to create continuous surfaces such as patios or pathways.

Slab Series[™]

Let the clean-lined elegance of these bold pavers inspire your outdoor designs.

Easy to install and complimentary to a wide array of hardscape products, the Slab

Series™ combines versatility and natural beauty.

Slab Series[™] is also the perfect size for creating graceful stepping-stone pathways across lawns or garden areas.

Specifications

This paver comes in three square sizes of 12", 18" and 24 that are ideal for use as a stepping stone or an integral paver. Available in Natural Grey, Charcoal, and Ebony.

The printed colours shown in this brochure may vary from actual product colours. We recommend selecting colours from actual product samples. Please contact your local dealer for more information.

COLOURS



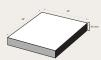





SPECIFICATIONS



Style: 12x12 Weight: 22 lbs Units/Pallet: 112 Sq. Ft./Pallet: 112



Weight: 50 lbs




Style: 24x24
Weight: 89 lbs
Units/Pallet: 32
Sq. Ft./Pallet: 12

PATTERNS

Running Bond







SFRIMA PERMEABLE. PROTECTAND ENHANCE.

SF Rima™ permeable pavers are designed with the environment in mind, reducing storm water runoff, decreasing flooding and relieving storm water systems. SF Rima's unique design allows it to be installed with spacer-on-stone for water drainage or spacer-on-spacer for turf growth.

SF Rima™ Permeable

This innovative and eco-friendly paving option helps manage storm water more effectively and minimize the risk of flooding. The unique design of this paver promotes water drainage and can also be used to promote turf growth. Its sturdy surface area is perfect for pedestrian and vehicle traffic in both residential and commercial high-traffic areas. Available in Verona, a lighter, golden hue .



Specifications

These permeable pavers can be arranged in two different patterns to support water drainage or turf growth.

The printed colour shown in this brochure may vary from actual product colours. We recommend selecting colours from actual product samples. SF Rima is also available in custom colours by special order. Please contact your local dealer for more information.

COLOURS

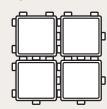



SPECIFICATIONS



Weight: 17 lbs

PATTERNS





Turf Growth



PLANK SERIES. SLEKAND MODERN.

Make a bold and elegant statement with these ultra-modern, streamlined pavers. Choose a natural tone palette for a serene, understated effect, or mix shades for graphic appeal and impact.

Plank Series™

Achieve a clean, modern effect with these slim and striking pavers. With a matte finish and sleek outline, this paving option enhances many different urban settings. Perfect for linear, contemporary, and modernist homes, the Plank Series $^{\!\top\!\!M}$ adds a touch of understated glamour.

The distinctive shape and range of greyscale shades offer endless design options, from a serene running bond to a dazzling herringbone. These durable pavers are equally at home in a high-traffic area or a laid-back, poolside setting.

Specifications

These interlocking pavers come in two sizes and three colours, lending themselves to a wide range of patterns and colour configurations.

The printed colours shown in this brochure may vary from actual product colours. We recommend selecting colours from actual product samples. The Plank Series™ is also available in custom colours by special order. Please contact your local dealer for more information.

COLOURS







SPECIFICATIONS



Weight: 16 lbs


50% 3" x 18"and 50% 3" x 12"




PATTERNS

100% 3" x 18" or 3" x 12"











WOOD GRAIN SERIES.** WARM AND NATURAL.

The warmth and appeal of natural wood is captured in fine detail in this durable, low-maintenance concrete paver that's perfect for decks and transitional spaces.

Wood Grain Series[™]

Basalite's Wood Grain Series[™] combines the look and beauty of natural wood with the durability of concrete. Available in a gorgeous tone, these pavers are ideal for homes in natural and West Coast settings, or bring warmth and texture to any modern home.

The unique finish can be used to soften the transition between internal and external spaces, harmonize with interior hardwood flooring, or simply bring a more organic yet polished look to a range of outdoor spaces.

24

Specifications

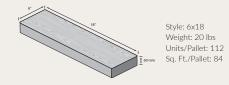
These elegant pavers are available in a muted driftwood shade.

The printed colours shown in this brochure may vary from actual product colours. We recommend selecting colours from actual product samples. Please contact your local dealer for more information.

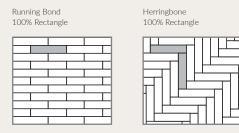
COLOURS

Driftwood

SPECIFICATIONS



PATTERNS






ARTISAN PREMIER.* BOLDAND VERSATILE.

This premium paver includes an inspiring palette of rich colours, textures and patterns. You can let your imagination be your guide as you build the hardscape of your dreams.

Artisan Premier

This highly popular choice delivers versatility, style, and the most vibrant colours. Three sizes of pavers offer tremendous variety of different patterns and configurations. Create your signature look with a choice of two different finishes: Artisan Smooth has a clean-lined, modern appeal, while Artisan Slate has a contemporary feel with the depth and texture of natural stone.



Specifications

These pavers come in three sizes that come together in a wide range of patterns. In three stock colours: Positano, a weathered grey-brown; Verona, a lighter, golden hue; and Torino, a cool, grey tone.

The printed colours shown in this brochure may vary from actual product colours. We recommend selecting colours from actual product samples. Please contact your local dealer for more information.

COLOURS







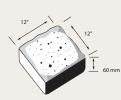
SPECIFICATIONS



SQUARE Style: 6x6 Weight: 7 lbs Units/Pallet: 448 Sq. Ft./Pallet: 112



RECTANGLE Style: 6x12 Weight: 13.5 lbs Units/Pallet: 224 Sq. Ft./Pallet: 112




Style: 12x12 Weight: 27 lbs Units/Pallet: 112 Sq. Ft./Pallet: 112

PATTERNS

Interlace 80% Rectangle, 20% Square



Random 1 40% Mega, 20% Rectangle, 40% Square



Random Cobble 60% Mega, 30% Rectangle, 10% Square



Mega Pattern Two 67% Mega, 30% Rectangle



Flagstone

With a hand-crafted look and feel, the Flagstone paver emulates the imperfections of natural stone while providing a more durable, practical alternative. Four unique surface textures and patterns replicate the irregularities of genuine flagstone creating depth and interest. Available in a choice of two earth-tones, this paver is ideal for pathways, driveways, patios, and any area where a casual, unstructured feel is desired.

Basalite's Flagstones are easy to install, with a unique spacer design and alignment grooves that deliver perfect results every time.

30

Specifications

These pavers come in four different configurations that come together to create the irregular patterning of natural flagstone. Choose from two stock colours: Positano, a weathered grey-brown, and Torino, a cool grey tone.

The printed colours shown in this brochure may vary from actual product colours. We recommend selecting colours from actual product samples. Flagstone is also available in custom colours by special order. Please contact your local dealer for more information.

COLOURS

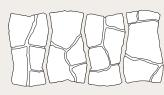
Positano





SPECIFICATIONS

14 pieces of Type 1, 2, 3 and 4 units are on one pallet, for a full pallet quantity of 56 pieces.

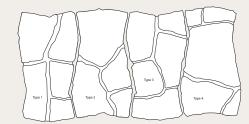


Style: 12x24 Weight: 43 lbs Units/Pallet: 56 Sq. Ft./Pallet: 92

PATTERNS

agstone

Spacers and alignment grooves make installation easy.





CITYSCAPE SERIES. SIZE AND DRAMA.

These bold pavers bring large outdoor areas to life, offering vivid colour choices and eye-catching patterns on a grand scale. Create unique and enduring hardscapes with this inspiring series.

CitySCAPE Series

Create a residential or commercial masterpiece with these show-stopping, architectural pavers. This series offers exceptional design potential, with the widest range of sizes and shapes to choose from. The vast colour range boasts unmatched depth and purity, giving you endless ways to express your style and create impact in small or large areas.

CitySCAPE pavers are ideal for high-traffic areas and capable of withstanding considerable wear and tear, ensuring that your hardscaped creations remain bright and resilient for years to come.

34

Specifications

These pavers come in four sizes and five colours: Charcoal, Verona, Torino, San Remo and Natural Grey.

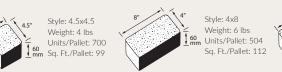
The printed colours shown in this brochure may vary from actual product colours. We recommend selecting colours from actual product samples. The CitySCAPE Series is also available in custom colours by special order. Please contact your local dealer for more information.

COLOURS



SPECIFICATIONS

Note: 4x8 speccification is only available in natural grey and charcoal.



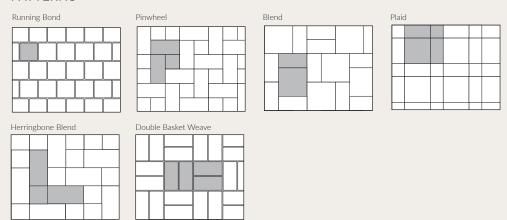


Style: 4.5x9

Weight: 7.75 lbs
Units/Pallet: 350
Sq. Ft./Pallet: 95



PATTERNS





RENAISSANCE. CLASSIC AND REFINED.

The Italian Renaissance series recreates the rich, textured surface and quaint, distressed appearance of the European stone roads that were naturally antiqued by carriage wheels and horses' hooves.

Italian Renaissance

Bring a touch of continental charm to your outdoor spaces with this series of finely textured pavers. The Italian Renaissance collection offers an understated elegance in a palette of time-mellowed colours that suggest the streets and terraces of Europe.

Square and rectangular pavers can be arranged to create tranquil patios and frame lush garden areas, or build welcoming pathways and driveways that complement and harmonize with classic and traditional styles.

Specifications

These pavers are available in three sizes that come together in a wide range of patterns. In three colours: Positano, a weathered grey-brown; Verona, a lighter, golden hue; and Torino, a cool, grey tone.

The printed colours shown in this brochure may vary from actual product colours. We recommend selecting colours from actual product samples. Italian Renaissance is also available in custom colours by special order. Please contact your local dealer for more information.

COLOURS



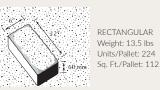




SPECIFICATIONS



Weight: 7 lbs Units/Pallet: 448






Units/Pallet: 112

PATTERNS

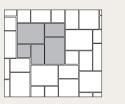
80% Rectangle, 20%



40% Mega, 20% Rectangle, 40% Square



Random Cobble Mega Pattern Two 60% Mega, 30% Rectangle, 10% Square



67% Mega, 30% Rectangle

Installation

Basalite concrete pavers are designed for optimal style and durability. Correct installation will ensure that your outdoor space looks beautiful for years to come.

Please note that these installation instructions and illustrations provide a basic overview of paver installation methods. Because installation methods vary for each product, please refer to the Basalite product installation guide, use the standard ICPI installation method (ICPI.org), or visit www.basalite.ca.

TYPICAL PAVER INSTALLATION

- Excavate unsuitable, unstable or unconsolidated subgrade material and compact the area which has been cleared. Backfill and level with dense graded aggregate suitable for base material (typically 3* to 6* for pedestrian or light vehicular traffic and 8* to 10* for driveway applications), or as otherwise directed by the site engineer, architect, or landscape architect.
- 2. Install edge restraint using concrete curb, concrete toe or edging.

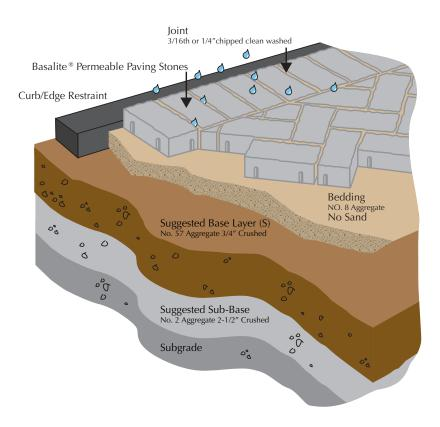
- Place bedding course of sharp, normal-weight screening or concrete sand to a uniform depth of approximately 1* leveled to grade.
- Install Basalite pavers hand tight with joints approximately 1/8". Where required, cut stones with an approved cutter to fit accurately.
- 5. Tamp pavers with mechanical vibrator, uniformly level, true to grade and free of movement. Textured pavers require a rubber pad for the vibrator to reduce scuffing.
- 6. Fill voids in joints by sweeping dry, fine, sharp sand over pavers.

Polymeric Joint Sand Basalite Paving Stones Compacted Aggregate Base Compacted Soil Subgrade

PERMEABLE PAVER INSTALLATION

- 1. Excavate unsuitable, unstable or unconsolidated subgrade material and compact the area in accordance to ICPI guidelines. Backfill and level sub-base with No. 2 aggregate 2 1/2* crushed. Backfill and level base layer with No. 57 aggregate 3/4* crushed. The joint material and the foundation (paver bed, subbase, subgrade) must be permeable. 60mm thick pavers may be used in pedestrian applications.
- 2. Install edge restraint using concrete curb, concrete toe or edging.

- 3. Place bedding course of No. 8 aggregate 3/8" leveled to grade.
- Install pavers in closed assembly with spacer on stone for water drainage. Fill joints with gravel. Where required, cut stones with an approved cutter to fit accurately.
- Tamp pavers with mechanical vibrator, uniformly level, true to grade and free of movement. Textured pavers require a rubber pad for the vibrator to reduce scuffing.
- 6. Fill voids in joints by sweeping dry ASTM No. 8, 89 or, 9 stones.



40 41

HARDSCAPES.

Retaining walls and outdoor kits.

Garden Stack



Geowall Pro



Stonewall 2



Valley Stone - Full



Valley Stone - Half




























QUALITY FROM START TO FINISH

Located here in the Lower Mainland in British Columbia, our state-of-the-art facility enables us to control every step of the manufacturing process and ensure the highest standards of quality and durability. When you choose Basalite pavers, your outdoor spaces will stand the test of time and stylish enough to look good doing it.